
Data monitor – Data recorder **BAMOPHOX 216**



Wall mountig (main device)



Panel mounting (main device)



Alphanumeric back lighted LCD display

- Parameters and programming:
 - Input sensor signal, scale
 - Measuring range
 - Displayed unit (m, cm, %, ppm, mg, g)
 - Scale from 0,001 to 9999
- Wall mounting IP 65 or panel mounting
- 3 relay outputs, 2 analogical outputs 4-20mA
- 1 alarm output on over-ranging and temperature

- OPTIONS:

- Built in data logger (on MMC card)
- RS 422 Interfacing, J-BUS protocol
- Extension for 2nd measurement input

DESCRIPTION

The BAMOPHOX 216 offers high flexibility on use mixing different built-in programmes for regulation, thresholds, temperature compensation, and alarms. The 2 lines back lighted display, 16 alphanumerical characters, provides an easy measurement and temperature reading in any conditions. It also displays the configuration menu and settings of thresholds, analogical outputs and operation data modes.

To allow a quick and easy diagnostic after configuration a simulation program is built-in with direct actuation on contacts outputs and analogical outputs. A copy of the signal is available on the 4-20 mA output; it is galvanic insulated; it can be set up within the complete measuring range. Temperature measurement is also available on a 4-20 mA output.

EXTENSION TERMINAL

An extension terminal (wall or panel mounting):

- Allows a second measurement parameter (pH, Flow, Conductivity, etc.)
- Data from this blind device are displayed on the main device (second line display).
- A 4 wires shielded cable is used to link both devices (longest length is 500m)
- The options RS422 and the data logger are shared between both BAMOPHOX.
- May be fitted inside a cabinet on a rail DIN.

31-10-2011



22. Rue de la Voie des Bans - Z.I. de la Gare - 95100 ARGENTEUIL Tél: (+33) 01 30 25 83 20 - Web: www.bamo.fr Fax: (+33) 01 34 10 16 05 - E-mail: info@bamo.fr

Data monitor – Data recorder

BAMOPHOX 216

RE

216-01/1

216 I1 01 A

TECHNICAL FEATURES

Displayed parameters: Measurement values - Configuration Menu - Temperature value Display: Back lighted - 2 lines of 16 alphanumerical characters; 9.2 mm high

Indication: LED alarms status

Programming: 8 push buttons keyboard on front face - Keyword protected

Measuring range

Unit: m, cm, %, ppm, mg, g, [none]

Scale: ranging through 4 digits from 0.001 to 9999, sliding decimal point

Input signal: 4-20 mA

Temperature sensor input: Pt $100 \Omega /0^{\circ}$ C, range $-20 \dots +160^{\circ}$ C Relay outputs: 4 closing contacts (Silver alloy), voltage free

Thresholds: 3 programmable independent thresholds - with adjustable hysteresis 0...100% - and adjustable

timer from 0 to 9999 s

Switching power: 250 V AC / 3 A , 30 V DC / 3 A Switching capacity: 100 mA, 5 V DC (minimum)

4th relay output (S4): Alarm

Measurement output: $0/4-20 \text{ mA (maxi } 600 \Omega)$, galvanic insulated

Temperature output: $0/4-20 \text{ mA (max } 600 \Omega)$, scalable, galvanic insulated

Main power supply: 230 V AC / 50-60 Hz [other on request] - Consumption 10 VA

Models: Panel mounting, IP65, 72 x 144 mm, connections on screw terminal IP40

Idem DIN Rail mounting, only for blind monitor

Wall mounting, IP65, cable glands, connections on screw terminal

OPTION (RS422+ Logger)

Communication: RS422 output, J-BUS link, binary slave mode, 2400 to 9600 bauds

Data Logger: Cycle average measurement record, with a programmable period, 150000 records maxi on MMC

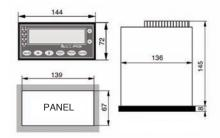
(multi-media-card) / External driver necessary

CE Mark: According to EC directives (72/23/EEC) and

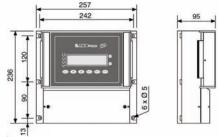
EMV Guidelines: RL 89/336/EEC

DIMENSIONS

Extension terminal: identical to the panel or wall mounting BAMOPHOX



Panel mounting instrument



Wall mounting instrument

CODE NUMBERS AND REFERENCES

Code	Reference	Description
216 000	BAMOPHOX 216 E	Panel mounting 72 x 144 - IP 65 front panel - screw terminal IP40
216 001	BAMOPHOX 216 E/A	Panel mounting 72 x 144 / Extension blind monitor - screw terminal IP40
216 003	BAMOPHOX 216 D/A	DIN Rail mounting / Extension, blind monitor - screw terminal IP40
216 050	BAMOPHOX 216 E LOG BUS	Panel mounting 72 x 144 / RS422 + logger - IP 65 front panel - screw terminal IP40
216 100	BAMOPHOX 216 M	Wall mounting - IP 65 - cable glands, connections on screw terminal
216 101	BAMOPHOX 216 M/A	Wall mounting - IP 65 / Extension, blind monitor - cable glands, connections on screw terminal
216 150	BAMOPHOX 216 M LOG BUS	Wall mounting - IP 65 / RS 422 + LOGGER - cable glands, connections on screw terminal
210 100	B/ WIGHT HOX ETO WI EGG BOO	Train mounting in 607 fte 122 i 20 daziri dabio giando, dofinedichie di dolew terminar



22, Rue de la Voie des Bans - Z.I. de la Gare - 95100 ARGENTEUIL **Tél : (+33) 01 30 25 83 20 - Web : www.bamo.fr** Fax : (+33) 01 34 10 16 05 - E-mail : info@bamo.fr Data monitor – Data recorder BAMOPHOX 216

31-10-2011 216 I1 01 A

RE

216-01/2