# **BAMOFLU 100**

# **FLOW SENSOR**



# **INSTRUCTION MANUAL**



22, Rue de la Voie des Bans - Z.l. de la Gare - 95100 ARGENTEUIL **Tél : (+33) 01 30 25 83 20 - Web : www.bamo.fr** Fax : (+33) 01 34 10 16 05 - E-mail : info@bamo.fr Flow sensor BAMOFLU 100

28-07-2008

MES

780 M1 01 D

**780-01**/1

### 1 PRINCIPLE

The flowing fluid maintains in rotation the five blades rotor. Each blade has a built-in magnet, not in contact with the fluid. The magnetic field variation induces a pulsating signal with its frequency proportional to the fluid speed. Our sensor emits a signal frequency about 38 to 45 Hz/m/s (depending of process parameters).

This measurement method assures an excellent response with flow velocity (the minimal flow velocity is 0.8 m/s). The flow could be loaded up to 2% of non-magnetic particles. The fluid viscosity value should be between 0.5 to 20 cSt at process temperature, otherwise a calibration on site is necessary.

.

#### 2 MOUNTING

Flow sensor and installation fittings are available for pipes from DN 15 to DN 600, in stainless steel, PVC, PPH and PVDF. Te fittings are available from DN 15 to DN 50, and collars from DN 40 to DN100. Weld on adaptors in stainless steel are convenient from DN 50 to DN 600; same figures for glued or welding adaptors proposed in PVC, PPH and PVDF. The sensor works in any position and on both flow directions. It is necessary to respect pipe straight lengths upstream and downstream in order to avoid turbulences..

#### 3 TECHNICAL FEATURES

Output frequency: 38 to 45 Hz (depends of process)

Square signal 5 to 24 V DC

Power supply: 24 V DC - 30 mA

Sensor protection against reversed polarity

Speed flow range: 0.8 to 10 m/s
Accuracy: ±1% full scale
Repeatability: ±0.5 %
Linearity: ±1 %

Maximal pressure: 10 bar at 20°C / PPH, PVDF

25 bar / Stainless steel

Maximal temperature: 85°C / PPH - 100°C PVDF, Stainless steel 316 L

Body sensor: PPH – PVDF – Stainless steel 316 L

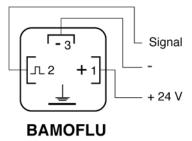
Rotor: 5 blades in E-CTFE (Halar)

Rotor bearings: Ceramic (AL2O3)

Sealing: O-ring FPM on standard – EPDM on request

Wiring: With DIN 43650 plug - IP65

#### 4 WIRING

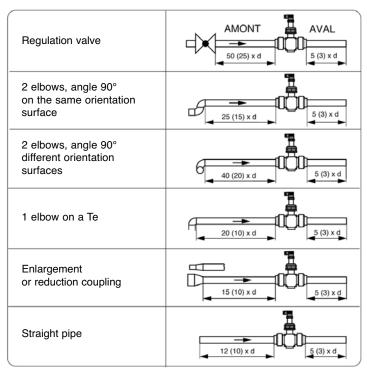


### **5 INSTALLATION**

To obtain a reliable measurement, it is necessary to respect following conditions:

- The pipe has to be always full of fluid
- Never a gaseous phase exists
- Flow velocity should be between 0.8 and 10 m/s

## **6 STRAIGHT LENGTHS REQUIRED**

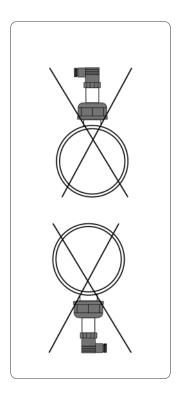


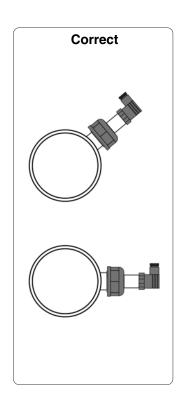
According to standard NF X 10 – 102 (DIN 1952)

### 7 MOUNTING POSITION

It is important to respect straight lengths upstream and downstream to avoid turbulences.

The BAMOFLU can be mounted in any position. However, it is required to install the sensor with a light angle from vertical axis: because of air bubbles or particle deposits.





28-07-2008

### 8 Te - FITTINGS

PVC, PPH, PVDF or stainless steel 316L Tees are available for pipes from DN 15 to DN 50. Complete with 2 half socket unions and FPM O Rings. Flange connections or socket ends for solvent welding /qluing are on request.

For nominal diameters DN 15 to DN 300, we can supply 250 mm long coupling sleeve with flanges (all materials) on request.

Flow pipe: DN 15 (Ø 20 mm) to DN 50 (Ø 63 mm)

Maximal pressure: 10 bar at 20°C

Maximal temperature: 100°C

or fitting material limits

Connections: Female solvent sockets - PVC

Female welding sockets - PPH - PVDF

DN	D	R	Α	L	L1	h	Н	E	C	ode numb	er
mm						PVC	PPH	PVDF			
15	20	1"	40.5	120	124	37	168	243	780 205	780 240	780 260
20	25	1" 1/4	50	120	126	35	170	245	780 207	780 242	780 262
25	32	1" 1/2	57.5	120	128	32	173	248	780 209	780 244	780 264
32	40	2"	71.5	120	128	48	177	252	780 211	780 246	780 266
40	50	2" 1/4	79	120	124	42	181	256	780 213	780 248	780 268
50	63	2" 3/4	98	120**	124**	49	180	255	780 215	780 250	780 270

### 9 COLLARS

Only for mounting on plastic pipes (PVC, PE or PPH), we propose pipes collars in PPH with NBR O-ring (EPDM or FPM on request). Screws are in galvanized steel. Plastic pipes are considered as PN 10, if any other specification please consult us. The collars are supplied with the special fitting for BAMOFLU with a threaded socket. The complete assembly respects the mounting position  $0.12 \times \emptyset$ .

DN	Ød	L	H*	E*	Ref.	Code
40	50	104	236	346	COL 50	780 901
50	63	116	240	350	COL 63	780 906
65	75	134	244	354	COL 75	780 911
80	90	152	249	359	COL 90	780 916
100	110	176	255	365	COL 110	780 921

Pipes: DN 40 (Ø 50 mm) to DN 100 (Ø 110 mm)

Maximal pressure: 10 bar at 20°C

Maximal temperature: 55°C

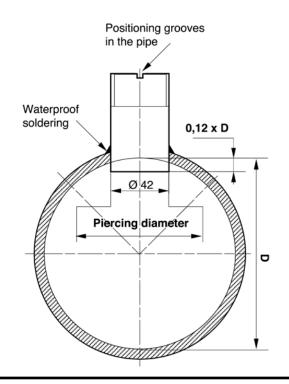
#### 10 WELD-ON ADAPTORS BF 150

Available for pipes DN 50 as a minimum, in stainless steel 316L, PVC, PPH or PVDF. The adaptor allows sensor mounting on pipe.

For mounting with weld-on adaptors, it is important to respect the distances specified on the drawing, in accordance with the standard ISO 7145-1982.

Reference	Code	Designation
BF 150-I	780 200	Weld-on adaptor in Stainless steel
BF 150-PVC	780 201	Weld-on adaptor in PVC
BF 150-PPH	780 202	Weld-on adaptor in PPH
BF 150-PVDF	780 203	Weld-on adaptor in PVDF

28-07-2008



<sup>\*\*</sup> Size not valid if PVDF material